


TCU Title III Program Meeting March 30, 2023





TRIBAL Higher Education: It Begins in Cremony & Prayer

The core of the Tribal
College Movement is
education rising from
our culture and language

and the air, land, wateraround us



Ceremony, Prayer, and Community:

First Six TCUs (1968-1972) and AIHEC (1973)

AIHEC 50TH ANNIVERSARY IN 2023

1968: Navajo Community College

1969-70:

United Tribes Technical College 1971:

Oglala Lakota Community College

Sinte Gleska College 1972:

Turtle Mountain Community College Standing Rock Community College 1973:

American Indian Higher Education Consortium (AIHEC)





35 Accredited TCUs >90 sites in U.S. – 15 states

TCU students come from 30+ states

More than 230 federally recognized Indian Tribes are represented at TCUs

New TCUs are emerging (2 developing institution members)





Vision for the Movement:

second circle of the tribal college movement

Strong sovereign Tribal Nations through excellence in *TRIBAL* higher education



One Student at a Time...

AA/AS: 35

BA/BS: 19

Masters: 8

PhD: 1

New Presidents: 30 in past 3 years

Average annual
Tuition: \$3,059 (down
due to covid funds)

Student Financial Aid: 79%

Average Need: appx. \$15,750


51% are 1St Generation

8:1 Student: Faculty

AI/ANs off-rez: 78%

AI/ANs in/near

urban center: 67%












TCUs: Land-Grant & Climate Work **Advancing Tribal Priorities**













UTTC: Intertribal Research & **Resource Center on Food Sovereignty**

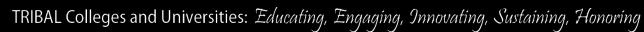
AIHEC: Sensing the Earth Summit (Climate Resilience)

ANC: Nic'-Mni' (Water) Water quality/Management Center

AIHEC-BIA Climate Liaisons, Data Science, & **Internships**

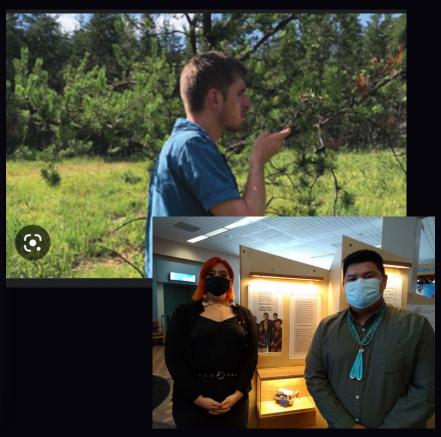
AIHEC: Native FEWS Alliance (Food, Energy, Water Systems)






Student Engagement Through Experiential Education & Service Learning: Over 900 Degree Programs









Navajo Technical University:

First TCU to achieve ABET accreditation in Engineering & Manufacturing

First TCU to launch accredited PhD program

TCU-Tribal Partnerships:

Nation Builders:
Sovereignty &
Economic

Sustainability



Native Language Research: To succeed,
Native Language programs must have in place basic
building blocks of language. Currently, we believe only
two languages taught at TCUs have a full set of building
blocks in place. It is a greater challenge outside of TCUs.



WORKFORCE & JOB CREATION: Aseto'ne
Health Research & AIAN Health Workforce Development;
DOE Advanced Manufacturing; Apprenticeships; TCU
Cyber-Security Workforce & Head Start Partnership
Program: Teachers and Staff



INNOVATIVE PATHWAYS: Grow Our Own

at Home: Potential new pilot program for TCUs to work with high schools and Head Start/BIE schools to develop teacher pathway programs (paid internships, early college, 5-year associate & accelerated BA/BS degree w/career placement)



Rising from the sovereign power of our AI nations, AIHEC is committed to the inherent rights of Native peoples to define and control our destiny, including establishing our own Tribal institutions of higher education.

Essential to ownership of our education systems is our ability to evaluate and accredit our own programs and institutions.

Reciprocity

- Persistence
- Collaborative Learning
- Native Languages
- Cultural Connectedness/Identity

Relationships

- Assessment
- Academic Preparation
- Placement
- Tutoring/Mentoring and Advising

Responsibility

- Academic Performance
- Early Warning Programs
- Experiential Learning
- Internships

Redistribution

- Orientation
- 1st Year Activities
- Learning Communities
- Distance Learning/Online Courses

ACCREDITATION



Covid-19 Relief Funding & Ongoing Needs

- \$800 million (3 bills: April 2000-March 2021)
- Student & Institutional Funding: "Construction" allowed now
- TCU CI Costs up Significantly
- Sustainability: State/Regional Networks
- Mental Health Challenges



	TCUs	2-year IHE	4-year IHE
Average Connectivity	336 MBPS Max: 1,060 MBPS Lowest: 6 MBPS NOW: 744 MBPS (25 TCUs)	513 MBPS	3.5 GBPS
Average Hardware Cycle	8.29 years	3-5 years	
TCU Internet Cost	Highest: \$250,000/year Iļisaģvik College Barrow, AK		



AIHEC RESEARCH SURVEY ON

The Impact of covid-19 on **TCU Student Experiences**

A survey of student needs, perceptions, and impacts following the onset of the pandemic and the transition to online/distance learning.

RESPONDENT PROFILE SIMILAR ACROSS YEARS



Fall 2020 486 Students Surveyed Spring 2022 263 Students Surveyed



RESPONDENTS ARE PARENTS & OLDER THAN TCU STUDENT POPULATION

- Respondents:
- Largest Age Groups 25–34 (2020) & 35-49 (2022)
- Majority Unmarried w/



- · Largest Age Group
- Most Unmarried w/ No Dependents



Majority of student espondents rely on federal

financial aid, grants, and cholarships to supplement their cost of attendance.

about Paying Bills

2 out of 3 students are confident in covering costs for college, but over half are worried about being late on bills in the next 90 days

Students are Worried



Covid Impact on Careers

About half the survey

- reduction in hours/par
- or make the world a

Students Need Mental Health Support

l in 3 students report unmet mental health needs across survey years



1.Mental Health 2.Food

3. Clothing 4. Child Care 5.Internet





ONLINE LEARNING

Before covid-19 pandemic majority of student respondents did not take online or hybrid courses.

As of spring 2022, given the choice ove half the student respondents would



Ongoing TCU covid-19 Needs:

Solutions Designed from the Proper World View

Student Mental Health: 2 Landmark AIHEC Student

Surveys/Studies (Next week = Update)

Reliable, Affordable Internet: Sustainable; Regional/-state networks

New Construction and Rehabilitation of Existing Facilities: Outdated facilities cannot be fixed with "temporary trailers"

Online Course Delivery: Shared Resources - TCU National University System

Faculty/Staff Support: Online Credentials

Ongoing Student Support

TRIBAL Colleges and Universities: Educating, Engaging, Innovating, Sustaining, Honoring

Inform & Educate

Data
Points:
TCU
Revenue
Sources









Annual Federal
Operating
Appropriations:
Interior
\$8,400
(5 different
funding sources)

Tribal Funding: 17 TCUs --\$31.36M (\$1.8M ave) (AY2019-20)

Tuition & Fees: \$3,065 average (\$1,300 to \$6,000)

Limited
(3-6 states)
level varies,
primarily for
non-Native
students

State Funding:

FY 2024 Interior Funding Requests

AUTHORIZATION/ TCU PROGRAM	FY 2022 Enacted	FY 2023 Enacted	FY2024 AIHEC Request		
Title I, II, III and contracts (29 TCUs)	\$76,510,000	\$87,926,000	\$110,000,000		
Title V (Tribal career/technical institutions)	\$8,151,000	\$9,156,000	\$15,000,000		
TCU Infrastructure Improvement	\$15,000,000	\$16,000,000	\$35,000,000		
Interior: American Indian, Alaska Native, and Native Hawaiian Culture and Art Development Act					
Institute of American Indian Arts	\$11,741,000	\$13,482,000	\$14,000,000		
HINU and SIPI	\$28,622,000	\$30,325,000	\$30,352,000		

ISSUES:

- Howard University v. TCUs
- TCUs Do Not Receive Contract Support Costs
- TCUs Are Growing in Number and Students
- No Study on Facilities; No Needs Based Funding
- No O&M Funding



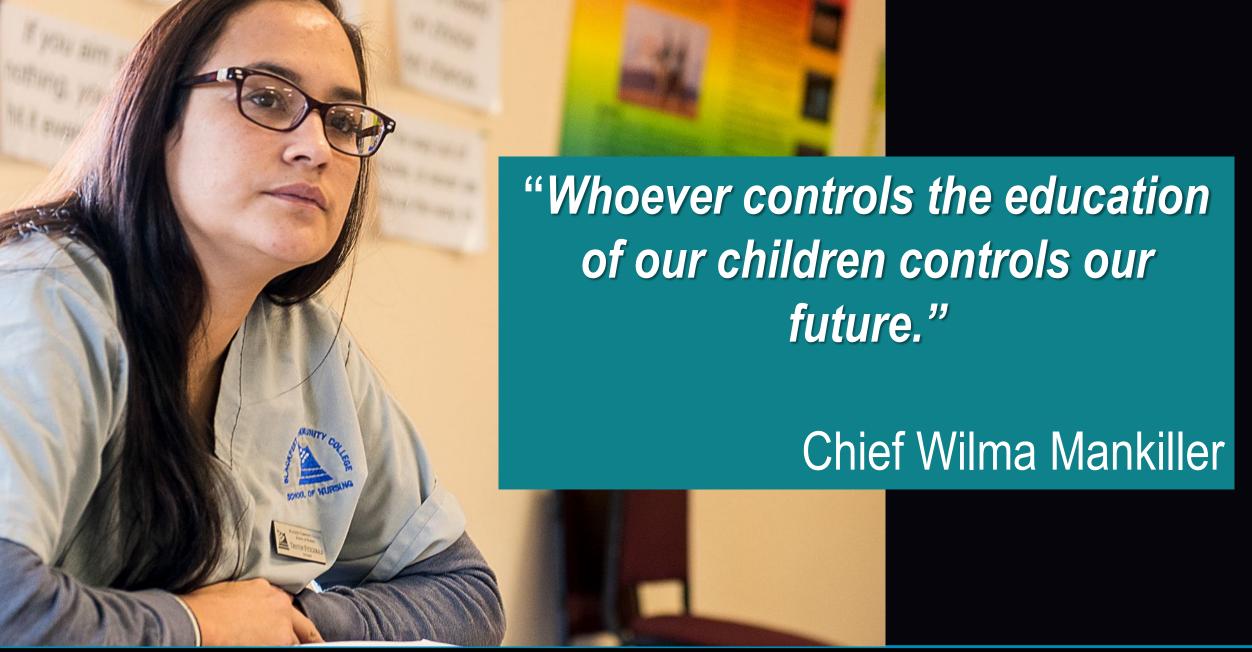
TCUs: Culture is the Core -- The Corn Stalk in the Center


"Start every week with pipe; end every week with drum..."











Vision for the Movement: second circle of the tribal college movement

Strong sovereign Tribal Nations through excellence in *TRIBAL* higher education

